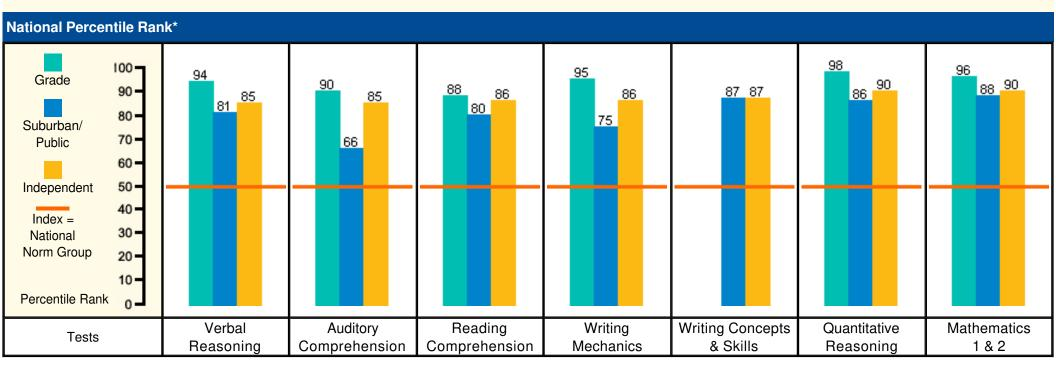








School: Emerson School	Students: 46	Grade: 4	Level: 3	Admin: Fall 2016



This report may include MC-Only and MC/CR tests.

^{*} National Percentile Rank of the median scale score of students in the grade, Suburban/Public school norm group and Independent school norm group.

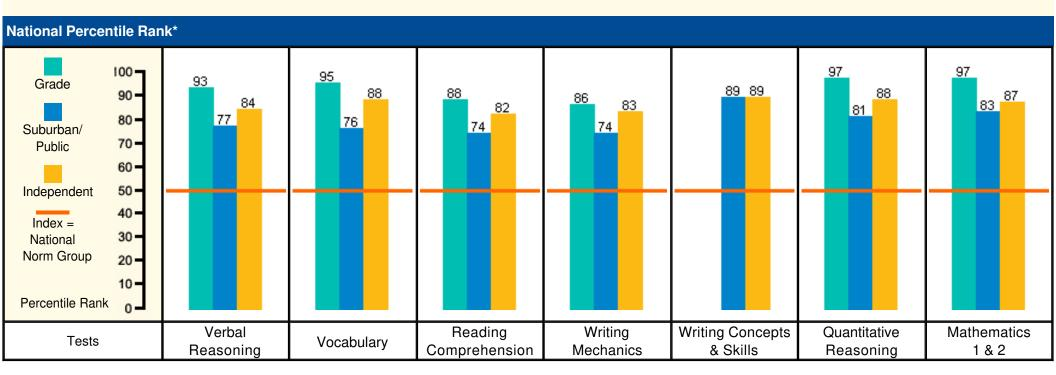








School: Emerson School	Students: 42	Grade: 5	Level: 4	Admin: Fall 2016
------------------------	--------------	----------	----------	------------------



This report may include MC-Only and MC/CR tests.

^{*} National Percentile Rank of the median scale score of students in the grade, Suburban/Public school norm group and Independent school norm group.



Verbal

Reasoning



Writing

Mechanics



Writing Concepts

& Skills

Quantitative

Reasoning



School: Emerson School		Students: 44		Grade: 6	Level: 5	Admin: Fall 2016				
National Perce	National Percentile Rank*									
Grade Suburban/ Public	100 - 90 - 80 - 70 - 60 - 50 -	94 85 88	96 91 76	88 78	92 87 80	88 88	98 90 92	95 86_87		
Independent Index = National Norm Group	40 - 30 - 20 - 10 -									
Percentile Rank	< 0-I									

Reading

Comprehension

Vocabulary

This report may include MC-Only and MC/CR tests.

Tests

Mathematics

1 & 2

^{*} National Percentile Rank of the median scale score of students in the grade, Suburban/Public school norm group and Independent school norm group.

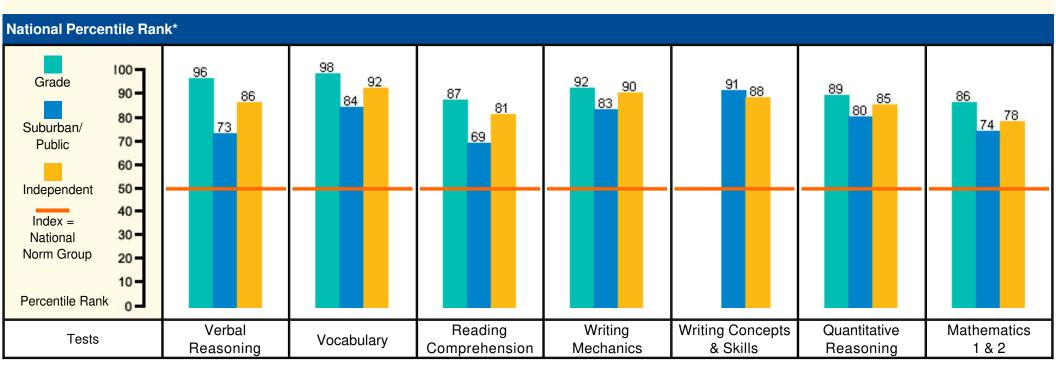








School: Emerson School	Students: 54	Grade: 7	Level: 6	Admin: Fall 2016
------------------------	--------------	----------	----------	------------------



This report may include MC-Only and MC/CR tests.

^{*} National Percentile Rank of the median scale score of students in the grade, Suburban/Public school norm group and Independent school norm group.



Reasoning



Mechanics

& Skills

Reasoning





School: Emerson School		Students: 49		Grade: 8	Level: 7	Admin: Fall 2016	6				
National Perce	National Percentile Rank*										
Grade Suburban/ Public Independent Index = National	100 - 90 - 80 - 70 - 60 - 50 - 40 - 30 -	93 88 88	97 91 81	83 80 80	83 86 76	90 89	98 92 92	96 92 91			
Norm Group Percentile Rank	10	Vorbal		Roading	Writing	Writing Concepts	Quantitativo	Mathematics			
Toete		Verbal	Vocabulary	Reading	Writing	Writing Concepts	Quantitative	Mathematics			

Comprehension

Vocabulary

This report may include MC-Only and MC/CR tests.

Tests

1 & 2

^{*} National Percentile Rank of the median scale score of students in the grade, Suburban/Public school norm group and Independent school norm group.